## FS-BLONA Insert compatible with Barcelona<sup>©</sup>

## incl. space for the Passeig de Grácia expansion

## Assembly Instructions

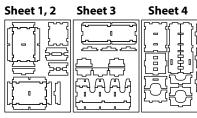
The package contains one double sheet and three single sheets.

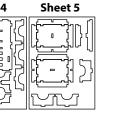
After assembly the trays are put in up to two layers in the original game box.

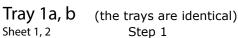
Ordinary PVA glue is required when assembling each tray.

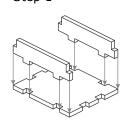
Please make sure you dry-assemble each tray correctly before gluing it together.

Please check www.foldedspace.com for general assembly tips.



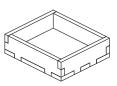


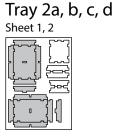





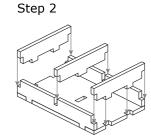


Finished tray

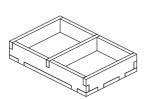




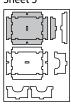


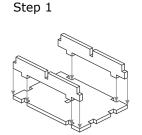


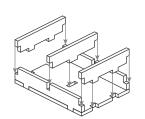
Finished tray



Tray 3 Sheet 5



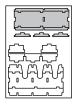


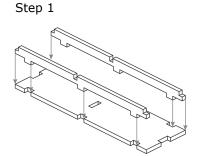


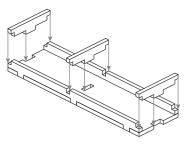
Step 2

Step 2

Tray 4 Sheet 3

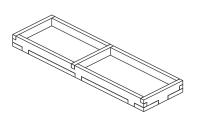


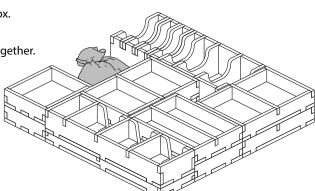




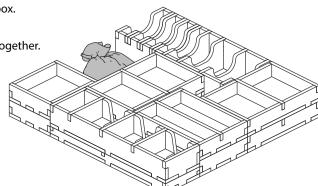
Finished tray

Finished tray





**F**olded Space



**FS-BLONA** 

## FS-BLONA Insert compatible with Barcelona<sup>©</sup>



incl. space for the Passeig de Grácia expansion

