FS-AOI Insert compatible with Age of Innovation[®]

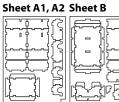


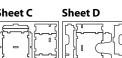
Assembly Instructions

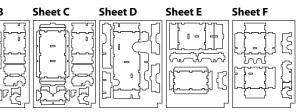
The package contains seven sheets: 1 double and 5 single sheets.

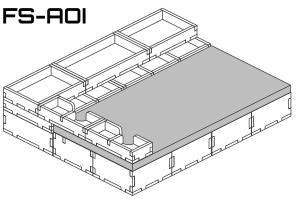
After assembly the trays are put in up to three layers in the original game box. Ordinary PVA glue is required when assembling each tray.

Please make sure you dry-assemble each tray correctly before gluing it together. Please check www.foldedspace.com for general assembly tips.

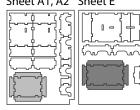


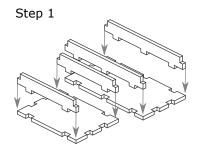


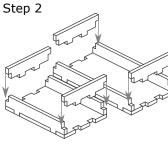




Tray 1a, 1b, 2 Sheet A1, A2 Sheet E



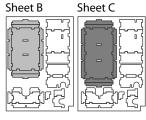


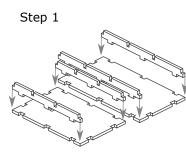




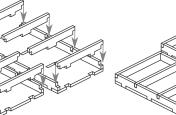
(1x) (2x) Tray Tray la, b

Tray 3a, 3b

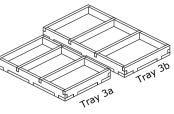




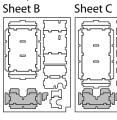




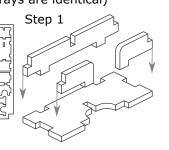
Finished trays



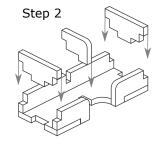
Tray 4a, 4b (the trays are identical)



Tray 5 Sheet F

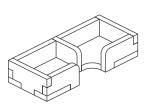


Step 1

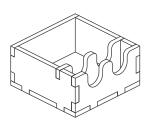


Step 2

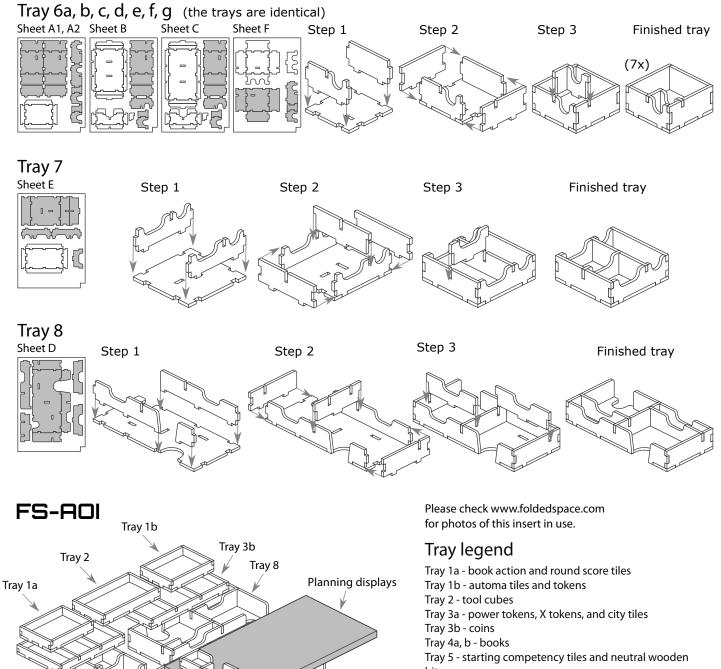
Finished tray



Finished tray



FS-AOI Insert compatible with Age of Innovation®



Trays 4a, b

Trays 6a, b, c, d, e, f, g

Tray 3a

Tray 7

Tray 5

bits Tray 6a, b, c, d, e, f, g - player pieces Tray 7 - innovation, palace and regular competency tiles Tray 8 - game cards, faction tiles and round bonus tiles

Note: each player tray (Trays 6) has space for eight terrain tiles of the matching colour. Should you need more than this during the game just take from the other trays not in use in this game.