FS-UNDST Insert compatible with Undaunted: Stalingrad®

Folded Space

Page 1 of 2

FS-UNDST

Assembly Instructions

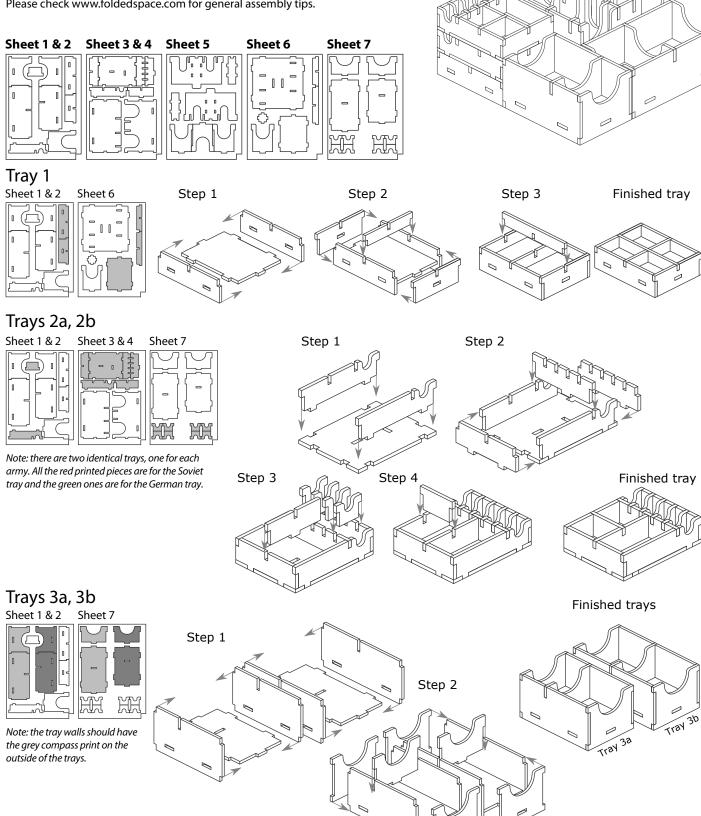
The package contains seven sheets: two double and three single sheets.

After assembly the trays are put in up to three layers in the original game box.

Ordinary PVA glue is required when assembling each tray.

Please make sure you dry-assemble each tray correctly before gluing it together.

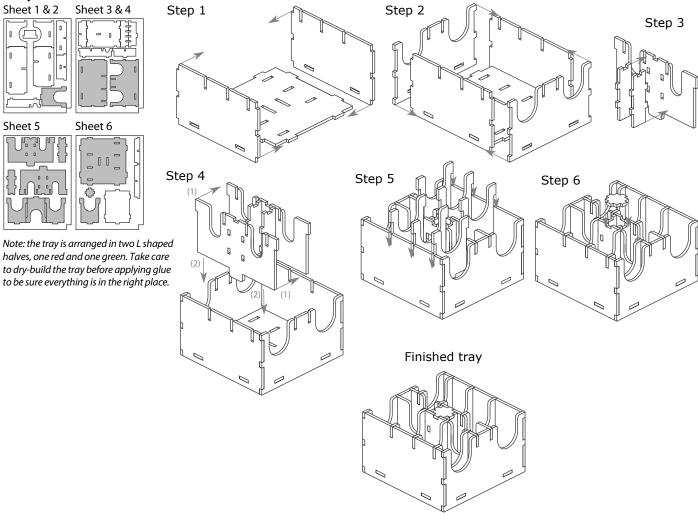
Please check www.foldedspace.com for general assembly tips.



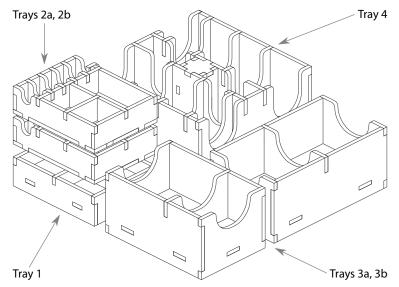
FS-UNDST Insert compatible with Undaunted: Stalingrad®







FS-UNDST



Please check www.foldedspace.com for photos of this insert in use.

Tray legend:

Tray 1 - objective, routed, mission, and escape & tunnel markers

Tray 2a - Soviet army tokens and dice

Tray 2b - German army tokens and dice

Tray 3a - transformed city pool board tiles

Tray 3b - current city pool board tiles

Tray 4 - Soviet and German army card decks

Note: Tray 4 is designed to be placed in the middle of the table in between the two players. The two army's card decks will face in opposite directions so each player can see their cards but not their opponent's.