FS-PIPE Insert compatible with Pipeline®, including the Emerging Markets® expansion



Assembly Instructions

The package contains 6 sheets: two double and two single sheets.

After assembly the trays are put in two layers in the original game box.

Ordinary PVA glue is required when assembling each tray.

Please make sure you dry-assemble each tray correctly before gluing it together.

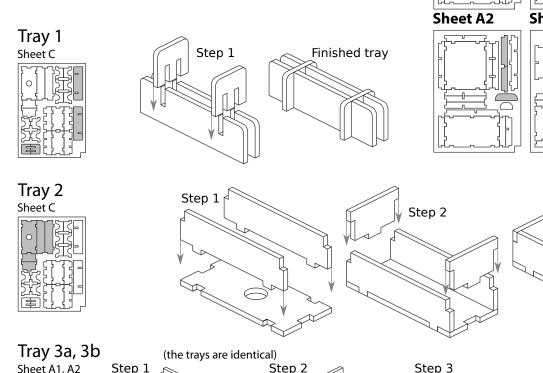
Please check www.foldedspace.net for general assembly tips.

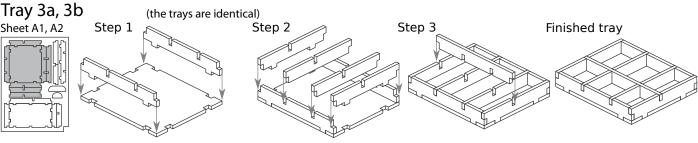
The marked element in sheets A2 & B2 may be discarded.

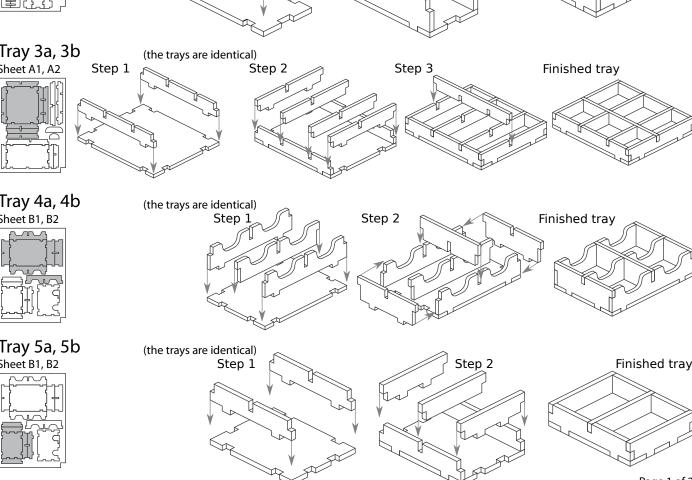
Sheet A1 Sheet B1 Sheet C Sheet A2 Sheet B2 Sheet D

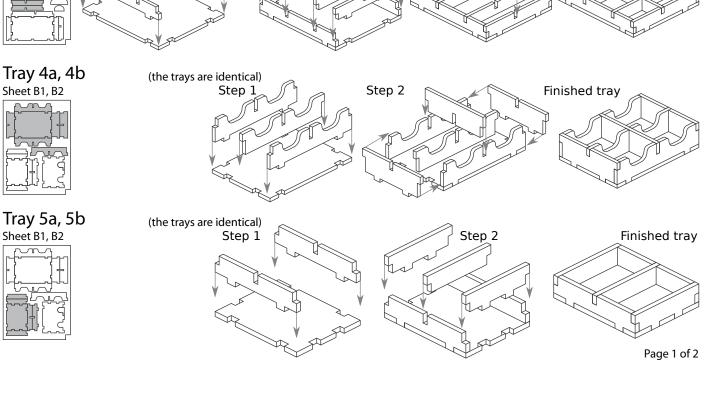
Finished tray

FS-PIPE



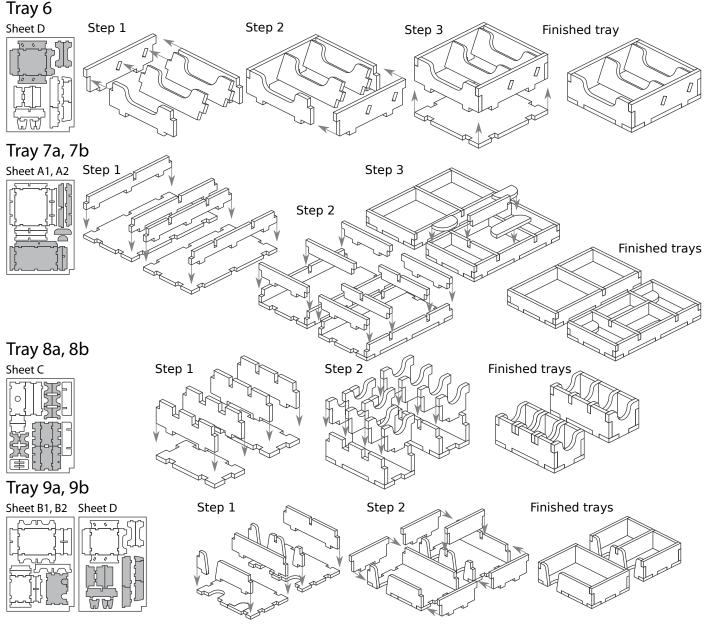






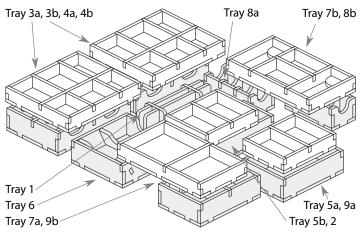
FS-PIPE Insert compatible with Pipeline®, including the Emerging Markets® expansion





Please check www.foldedspace.net for photos of this insert in use.

FS-PIPE



Tray legend:

Tray 1 - filler tray

Tray 2 - market overlay tiles

Tray 3a, b - money tokens

Tray 4a, b - pipe tiles

Tray 5a - refinement cost and upgrade tiles

Tray 5b - player pieces and action tiles

Tray 6 - refined market tiles

Tray 7a - machine and tank tiles

Tray 7b - barrel and penalty cubes

Tray 8a - order tiles

Tray 8b - contract tiles

Tray 9a - valuation cards & tile

Tray 9b - upgrade and specialization cards

Note: the long crude market tiles are placed on top of the board with the player boards.