

FS-LCG3

# FS-LCG3 Insert compatible with

Living Card Games® with a box size of 25.4 x 29.2 x 7.6 cm

**Assembly Instructions** 

The package contains 4 sheets: one double and two single sheets.

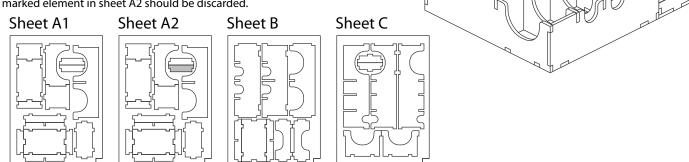
After assembly the trays are put in up to three layers in the original game box.

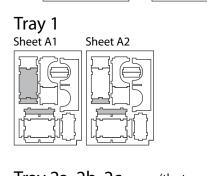
Ordinary PVA glue is required when assembling each tray.

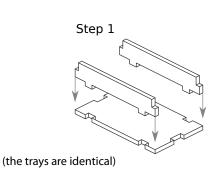
Please make sure you dry-assemble each tray correctly before gluing it together.

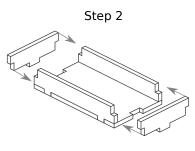
Please check www.foldedspace.net for general assembly tips.

The marked element in sheet A2 should be discarded.



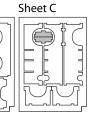


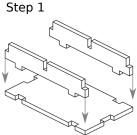


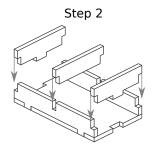


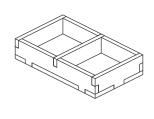


Tray 2a, 2b, 2c



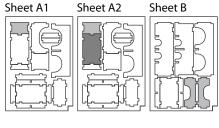


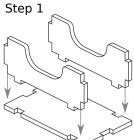


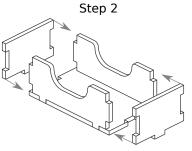


Finished tray

Tray 3a (alternative to 3b, see p.2)

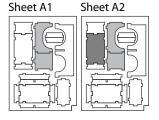


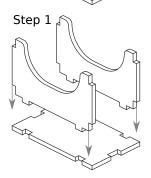


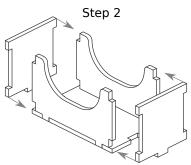


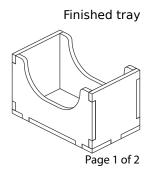


Tray 3b (alternative to 3a, see p.2)







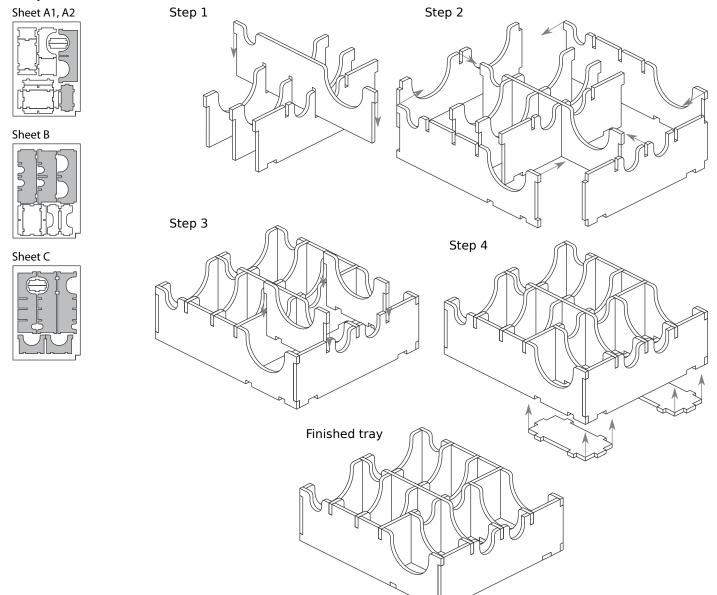


## FS-LCG3 Insert compatible with

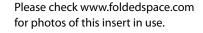


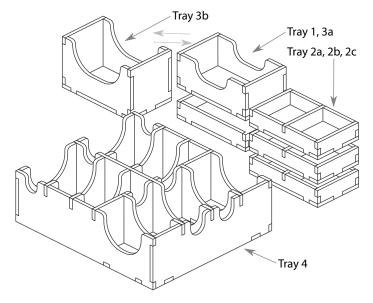
## Living Card Games<sup>®</sup> with a box size of 25.4 x 29.2 x 7.6 cm

#### Tray 4



FS-LCG3





### Tray legend:

Tray 1 - tokens

Tray 2a, b, c - small cards, resources and other counters

Tray 3a - game dials or bag

Tray 3b - card decks

Tray 4 - card decks

Note: Note that Trays 1 & 2a, b, c are interchangable, use as you see fit. Trays 1 and 3a can be swapped for Tray 3b in order to increase even further the amount of cards the insert can store. Decide prior to assembly which of the two variants you need.