FS-BFIRE insert compatible with Bonfire® including space for the Trees & Creatures® expansion



FS-BFIRE

Assembly Instructions

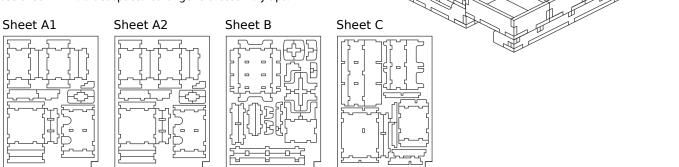
The package contains 4 sheets: one double and two single sheets.

After assembly the trays are put in up to 2 layers in the original game box.

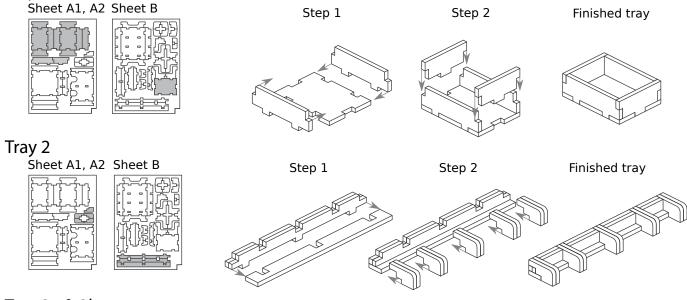
Ordinary PVA glue is required when assembling each tray.

Please make sure you dry-assemble each tray correctly before gluing it together.

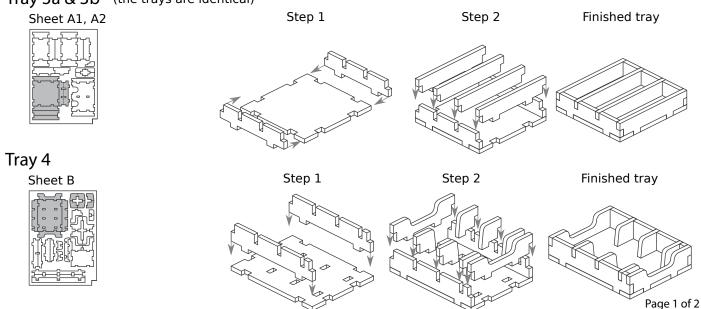
Please check www.foldedspace.net for general assembly tips.



Tray 1a, 1b, 1c, 1d, 1e (the trays are identical)

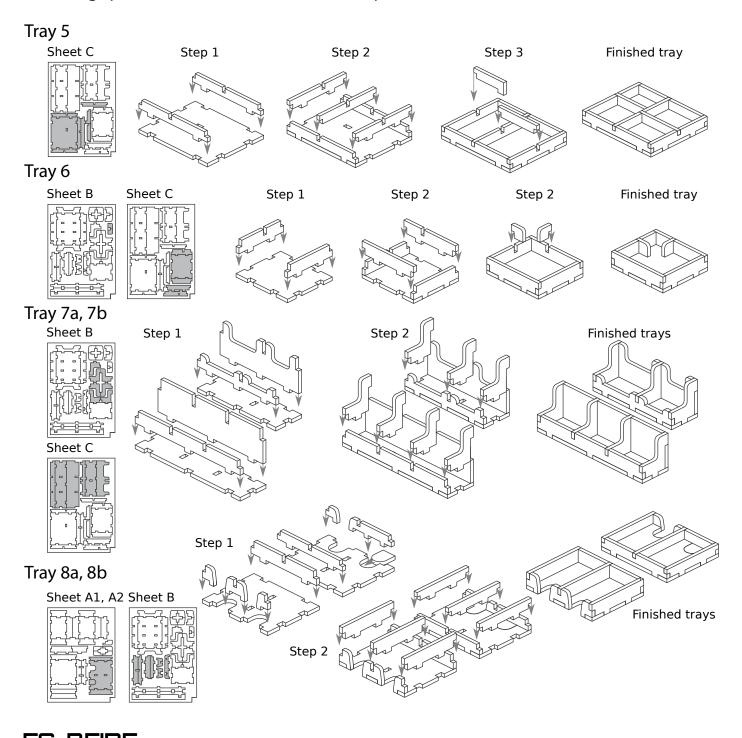


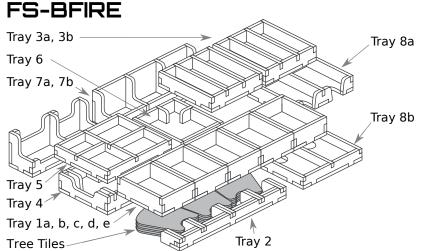
Tray 3a & 3b (the trays are identical)



FS-BFIRE insert compatible with Bonfire® including space for the Trees & Creatures® expansion







Please check www.foldedspace.net for photos of this insert in use.

Tray legend:

Tray 1a, b, c, d, e - player pieces

Tray 2 - filler tray for tree tiles

Tray 3a, b - resources

Tray 4 - path tiles

Tray 5 - action tiles

Tray 6 - guardians, novices, and multiplier tokens

Tray 7a - task tokens

Tray 7b - great bonfires, extensions, countdown, and

guardian tiles

Tray 8a - gnome and event card decks

Tray 8b - elders & other cards, and portal tokens