FS-NMSLD compatible with Nemesis: Lockdown® including space for the Nemesis: Lockdown Stretch Goals®



Page 1 of 3

FS-NMSLD

Assembly Instructions

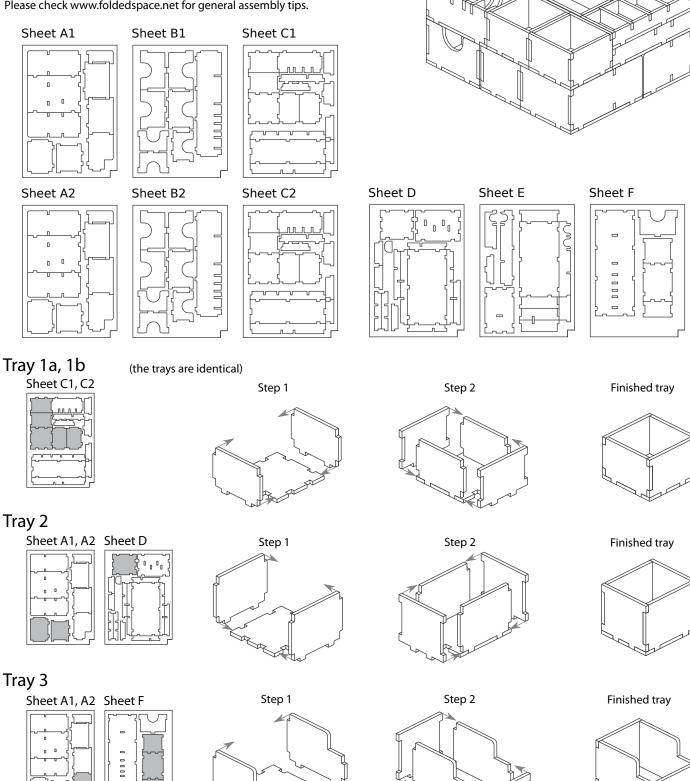
The package contains 9 sheets: three double and three single sheets.

After assembly the trays are placed in up to 3 layers in the game box.

Ordinary PVA glue is required when assembling each tray.

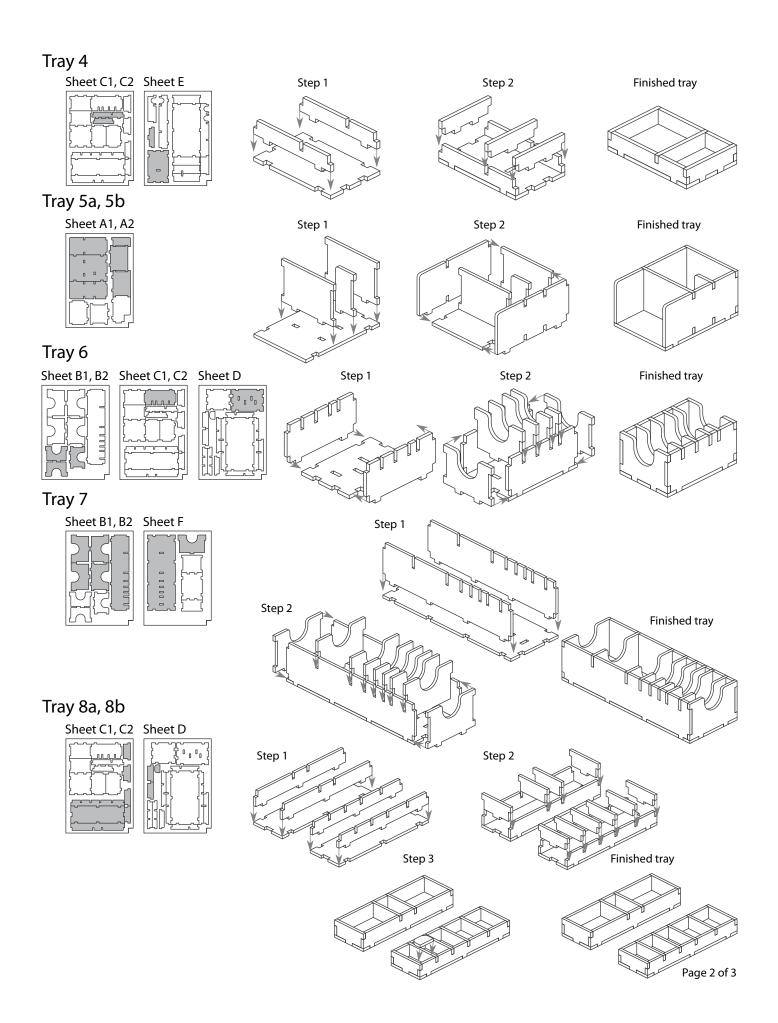
Please make sure you dry-assemble each tray correctly before gluing it together.

Please check www.foldedspace.net for general assembly tips.



FS-NMSLD compatible with Nemesis: Lockdown® including space for the Nemesis: Lockdown Stretch Goals®

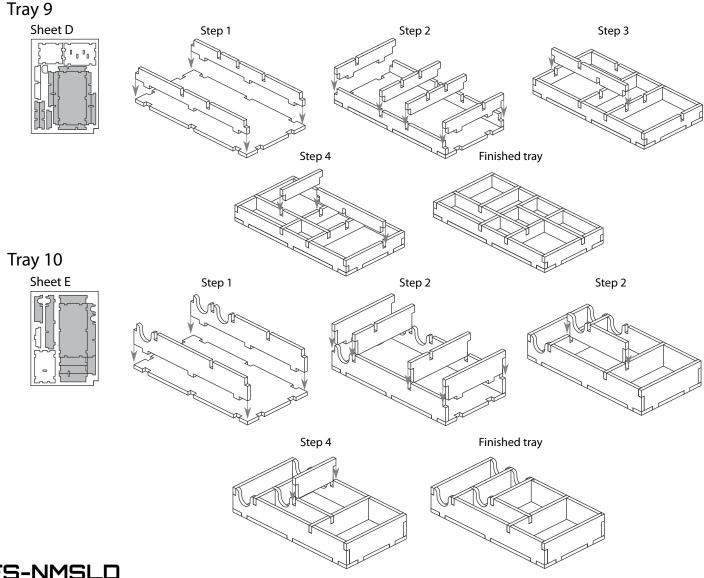




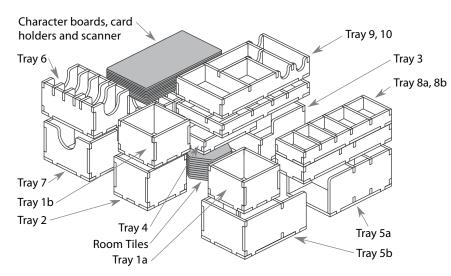
FS-NMSLD compatible with Nemesis: Lockdown®

including space for the Nemesis: Lockdown Stretch Goals®





FS-NMSLD



Please check www.foldedspace.net for photos of this insert in use.

Tray legend:

Tray 1a - xeno creepers & squatting adults

Tray 1b - plastic doors

Tray 2, 3 - xeno adults

Tray 4 - dice and other tokens

Tray 5a, b - xeno adults, breeders, queens, main gate and rover

Tray 6 - item, night stalker and other mini cards

Tray 7 - all standard sized card decks

Tray 8a - card doors with stands, first player marker, and spore & mycelium markers

Tray 8b - ammo, malfunction, fire, status, and noise markers

Tray 9 - exploration, CSS & knowledge, egg, carcass tokens, and chytrid tokens & germinators

Tray 10 - counter dials, character minis, deathcaps, and larvae & stinkhorns

Note: the intruder bag, elevator and chytrid queen board are added on top of the character boards.