# FS-TEOv2 insert compatible with Teotihuacan®,



including the Late Preclassic Period®, Shadows of Xitle®, and Expansion Period® expansions

# **Assembly Instructions**

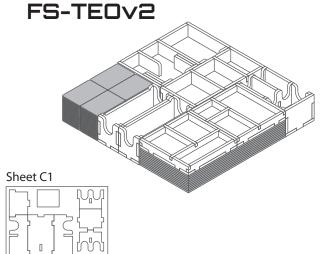
The package contains 4 sheets, two identical and two different sheets.

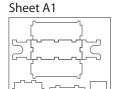
After assembly the trays are put in two layers in the original game box.

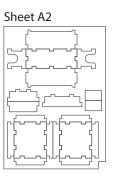
Ordinary PVA glue is required when assembling each tray.

Please make sure you dry-assemble each tray correctly before gluing it together.

Please check www.foldedspace.net for general assembly tips.







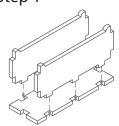
(the trays are identical)

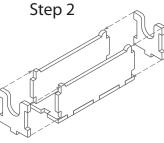
Sheet B1

Tray 1a & 1b

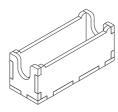
Sheet A1 Sheet A2

Step 1

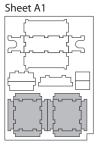


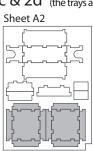


Finished tray

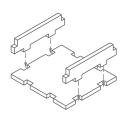


Tray 2a, 2b, 2c & 2d (the trays are identical)

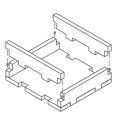




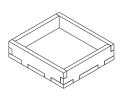
Step 1



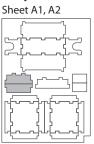
Step 2

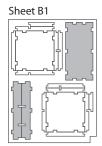


Finished tray

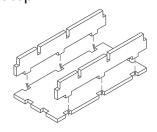


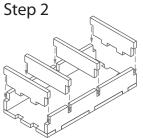
Tray 3



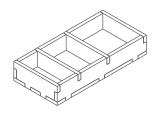


Step 1





Finished tray

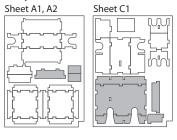


#### FS-TEOv2 insert compatible with Teotihuacan®,

including the Late Preclassic Period®, Shadows of Xitle®, and Expansion Period® expansions



Tray 4



Step 1

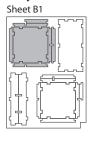


Step 3

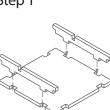


Finished tray

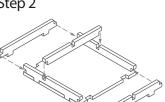
Tray 5a



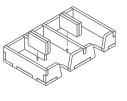
Step 1



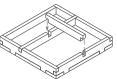
Step 2



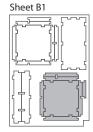
Step 3



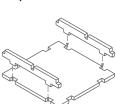
Finished tray



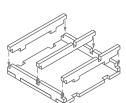
Tray 5b



Step 1



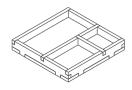
Step 2



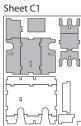
Step 3



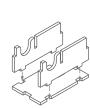
Finished tray



Tray 6



Step 1





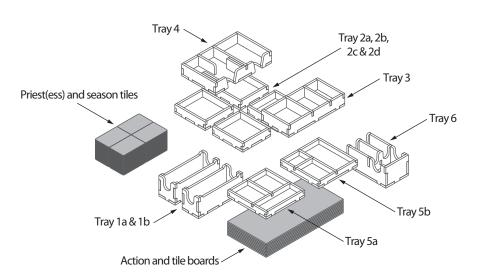
Step 3



Finished tray



### FS-TEOv2



Please check www.foldedspace.net for photos of this insert in use.

### Tray legend:

Tray 1a, b - pyramid tiles

Tray 2a, b, c, d - player pieces

Tray 3 - obsidian, cocoa, and gold

Tray 4 - technology, royal, and starting tiles

Tray 5a - decoration, temple bonus, mansion ownership & special mask tiles, and wooden buildings and discs

Tray 5b - wood, stone, and solo tiles

Tray 6 - discovery and major discovery tiles

Note: the four altar tiles are placed in the recess on the top of Trays 1a & 1b.