FS-NMS+ insert

compatible with Nemesis: Aftermath & Void Seeders® incl. the Carnomorph® expansion



Assembly Instructions

The package contains 6 sheets, three of them are identical to the other three.

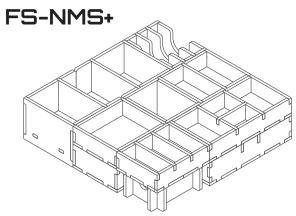
The parts marked in sheets B2 & C2 are to be discarded.

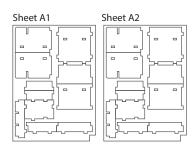
After assembly the trays are put in two layers in the original game box.

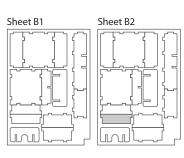
Ordinary PVA glue is required when assembling each tray.

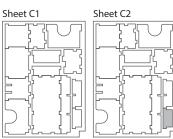
Please make sure you dry-assemble each tray correctly before gluing it together.

Please check www.foldedspace.net for general assembly tips.

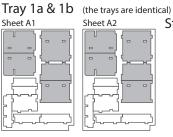


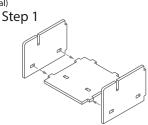






Sheet A1



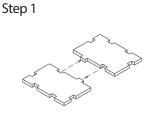




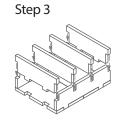


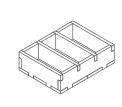
Tray 2





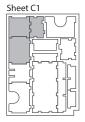


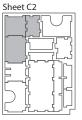


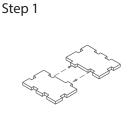


Finished tray

Tray 3





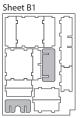


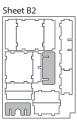


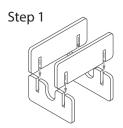


Finished tray

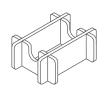
Tray 4







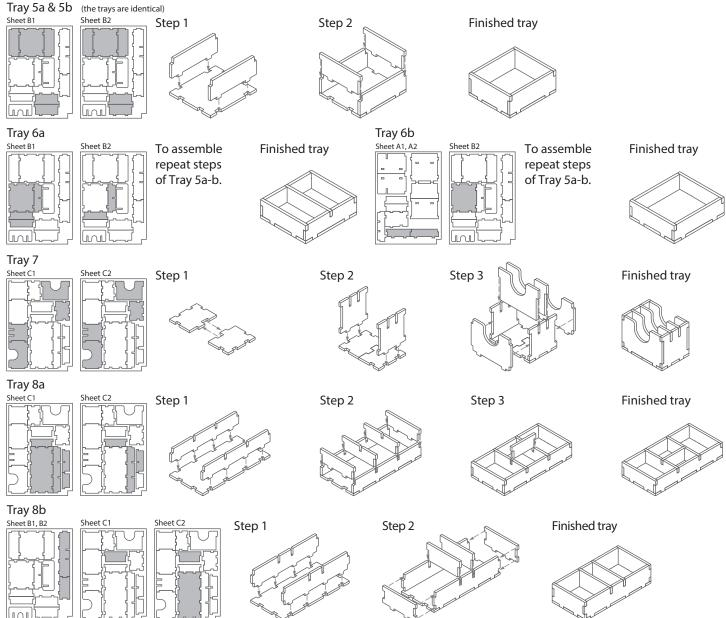
Finished tray



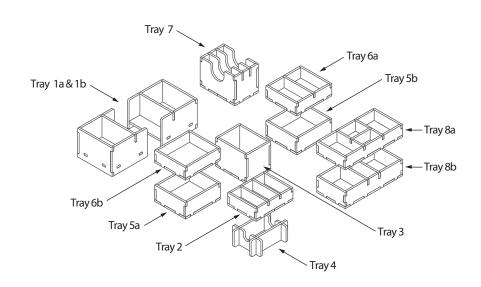
FS-NMS+ insert compatible with Nemesis: Aftermath & Void Seeders®

incl. the Carnomorph® expansion





FS-NMS+



Please check www.foldedspace.net for photos of this insert in use.

Tray legend:

Tray 1a, b - fleshbeast, butcher, stalker and catonaut miniatures

Tray 2 - character and dog miniatures

Tray 3 - despoiler miniature

Tray 4 - hourglass

Tray 5a, b - shambler miniatures

Tray 6a - metagorger miniatures

Tray 6b - lurker miniatures

Tray 7 - Carnomorph expansion large cards

Tray 8a - tokens

Tray 8b - whisperer, turret and lair miniatures

Note: the remaining tiles, boards, cards and tokens from the expansions should be added to our FS-NMS insert inside the main Nemesis game box together with the similar components from the base game. Please check our website for details.