FS-WOTR insert

compatible with War of the Ring: Second Edition®

incl. the Lords of Middle Earth® and Warriors of Middle Earth® expansions



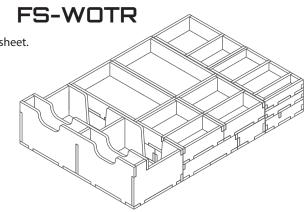
The package contains 7 sheets, three identical to the other three and one different sheet.

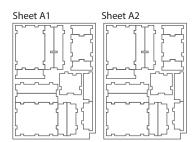
After assembly the trays are put in three layers in the original game box.

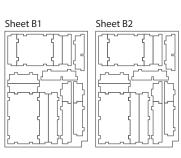
Ordinary PVA glue is required when assembling each tray.

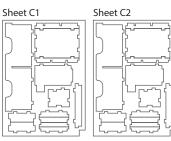
Please make sure you dry-assemble each tray correctly before gluing it together.

Please check www.foldedspace.net for general assembly tips.





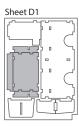


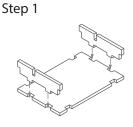


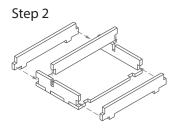


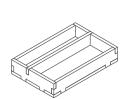
☐ Folded Space

Tray 1 Sheet C1, C2



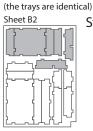


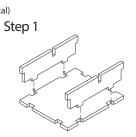


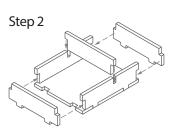


Finished tray

Tray 2a & 2b
Sheet B1

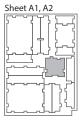


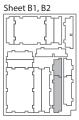


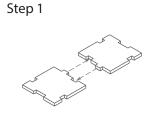




Tray 3





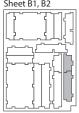


Step 2



Finished tray

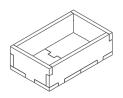
Tray 4





To assemble repeat steps of Tray 3.

Finished tray



FS-WOTR insert compatible with War of the Ring: Second Edition®

incl. the Lords of Middle Earth® and Warriors of Middle Earth® expansions



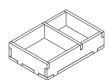
Tray 5a & 5b (the trays are identical)

Sheet A2

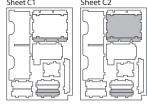
Step 1

Step 2

Finished tray



Tray 6a

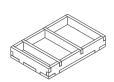


To assemble repeat steps of Tray 5a-b.



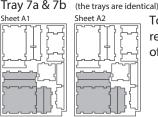
Sheet C2

To assemble repeat steps of Tray 5a-b.



Finished tray

Tray 7a & 7b



To assemble repeat steps of Tray 5a-b.



Finished tray

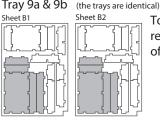


(the trays are identical) Sheet C1, C2 repeat steps of Tray 5a-b.

To assemble Finished tray



Tray 9a & 9b



To assemble repeat steps of Tray 5a-b.

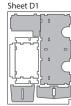


Finished tray



Tray 10





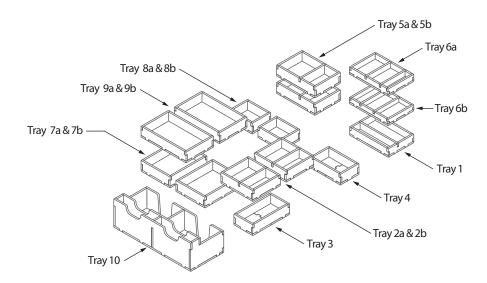




Step 3

Finished tray

FS-WOTR



Please check www.foldedspace.net for photos of this insert in use.

Tray legend:

Tray 1 - hunt tiles, and minion & shadow character figures

Tray 2a, b - the north and elves figures

Tray 3 - isengard figures

Tray 4 - nazgul figures

Tray 5a, b - gondor and rohan figures

Tray 6a - dice and settlement control markers

Tray 6b - other tokens

Tray 7a, b - sauron and southron & easterling figures

Tray 8a, b - dwarves and fellowship figures

Tray 9a, b - free peoples and shadow factions figures

Tray 10 - cards