FS-PND+ insert compatible with Pandemic: Iberia[®], Pandemic: Fall of Rome[®], or Pandemic: Rising Tide[®]

Assembly Instructions

The package contains 2 sheets.

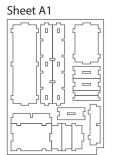
After assembly the trays are put in a single layers in the original game box.

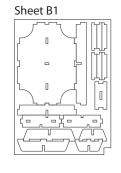
Ordinary PVA glue is required when assembling each tray.

Please make sure you dry-assemble each tray correctly before gluing it together.

Please check www.foldedspace.net for general assembly tips.


Note that Tray 1 and Tray 2 have dividers on the top and bottom of the tray.

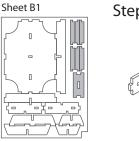


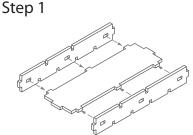


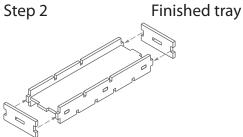
FS-PND+

Tray 1: please take particular care to use the correct dividers and end pieces as they are different to those in Tray 2

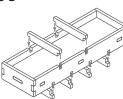






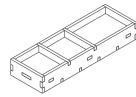




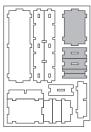


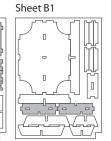
Finished tray

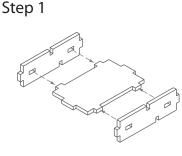
Step 2



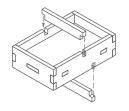
Tray 2: please take particular care to use the correct dividers and end pieces as they are different to those in Tray 1 Sheet A1 Sheet B1 Step 1



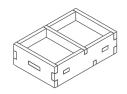








Finished tray





FS-PND+ insert compatible with Pandemic: Iberia[®], Pandemic: Fall of Rome[®], or Pandemic: Rising Tide[®]



