## FS-ISLAv2 insert compatible with Spirit Island®, incl. the Branch and Claw<sup>®</sup> expansion,

or separately with the Jagged Earth® expansion and Promos 1 & 2

## Assembly Instructions

The package contains 4 sheets, two of them are identical to the other two.

The part marked in sheet A2 is to be discarded.

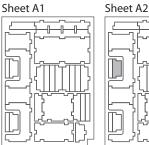
After assembly the trays are put in two layers in the original game box.

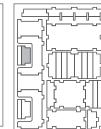
Ordinary PVA glue is required when assembling each tray.

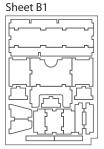
Please make sure you dry-assemble each tray correctly before gluing it together.

Please check www.foldedspace.net for general assembly tips.

Jagged Earth has less boards, so some trays' height is raised as shown in the v2 tray versions.

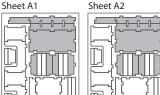


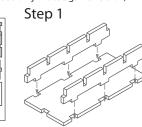




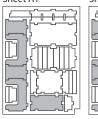
Sheet B2

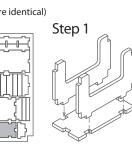




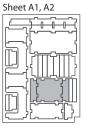




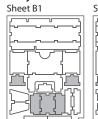


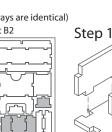


Tray 3a & 3bv1 (v1 trays are used only in Base game version) Sheet B1, B2

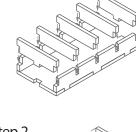


Tray 4a & 4b (the trays are identical) Sheet B2

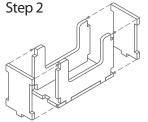




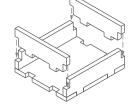




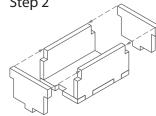
Step 2

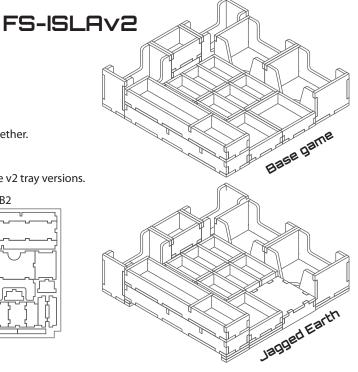


Step 2

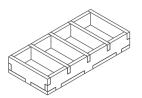


Step 2

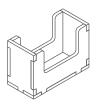




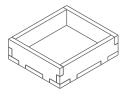
Finished tray



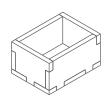
**Finished tray** 



Finished tray



Finished tray

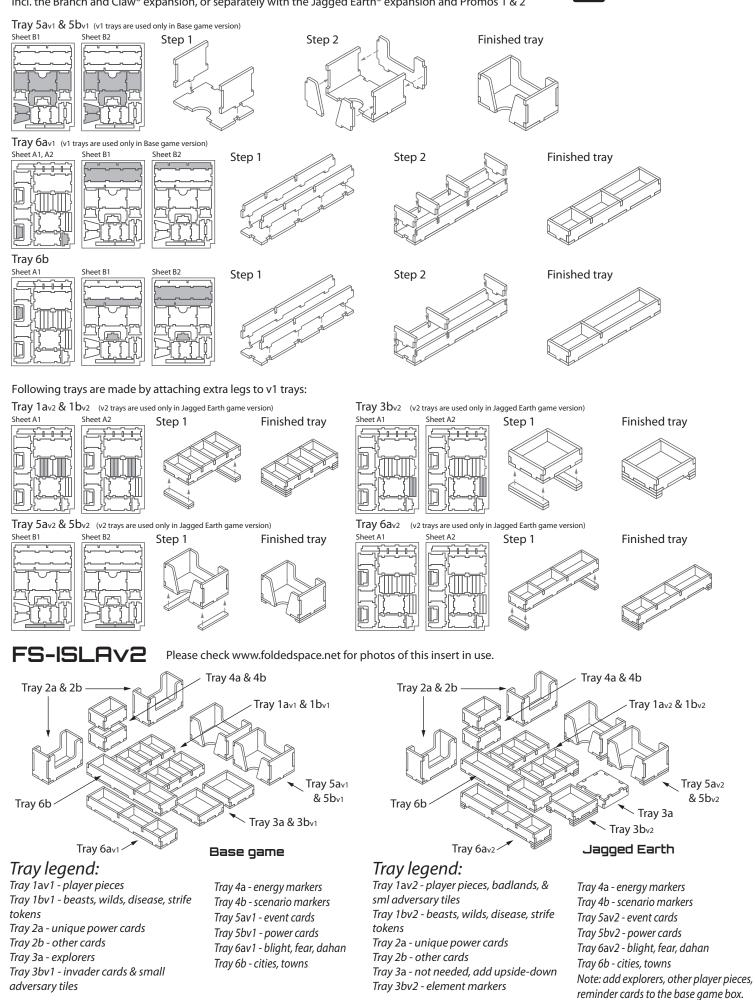




## FS-ISLAv2 insert compatible with Spirit Island<sup>®</sup>,

## incl. the Branch and Claw® expansion, or separately with the Jagged Earth® expansion and Promos 1 & 2





 $\mathsf{Tip:}$  Keep the instructions in the bottom of your board game box as a reminder of how the insert fits together.