FS-GLOJAW insert compatible with Gloomhaven: Jaws of the Lion®

Assembly Instructions

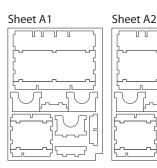
The package contains 4 sheets, two identical to each other and two different sheets.

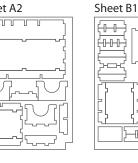
After assembly the trays are put in three layers in the original game box.

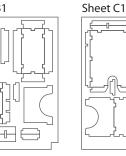
Ordinary PVA glue is required when assembling each tray.

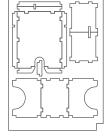
Please make sure you dry-assemble each tray correctly before gluing it together.

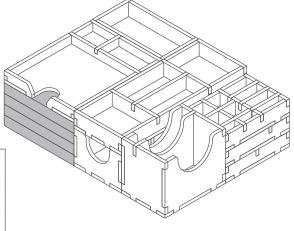
Please check www.foldedspace.net for general assembly tips.



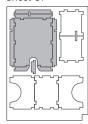




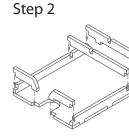




Tray 1 Sheet C1

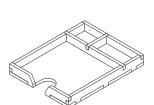


Step 1



Step 2

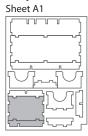
Step 3

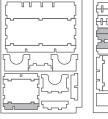


Finished tray

Finished tray

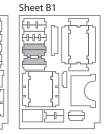
Tray 2





Sheet A2

Sheet A2



Sheet B1

ÉHHH

|--|

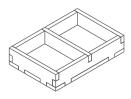


To assemble

repeat steps

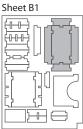
of Tray 2.

Finished tray



Tray 4

Tray 3 Sheet A1



To assemble repeat steps of Tray 2.



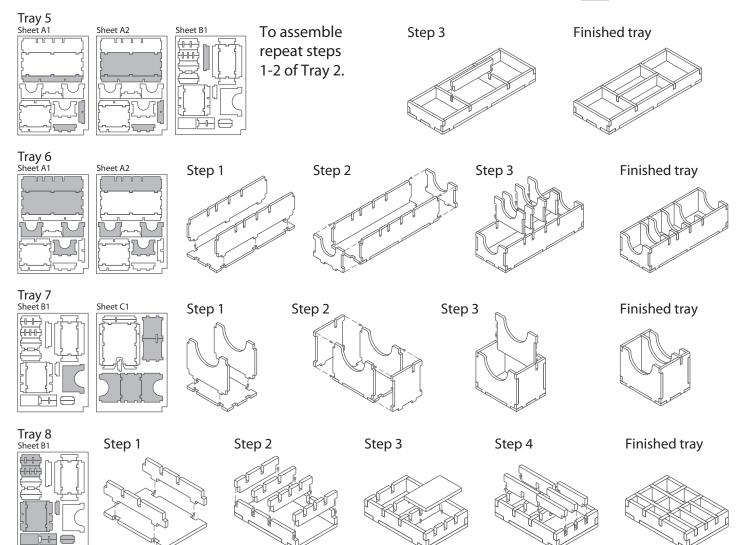
Finished tray



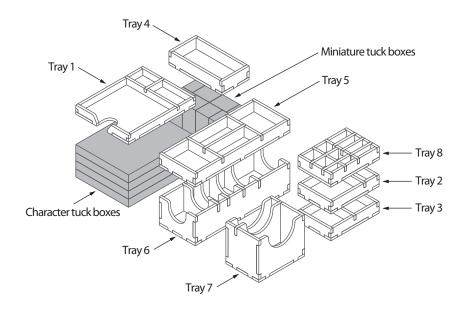


FS-GLOJAW insert compatible with Gloomhaven: Jaws of the Lion®





FS-GLOJAW



Please check www.foldedspace.net for photos of this insert in use.

Tray legend:

Tray 1 - monster stat cards & envelopes, element tokens, and initiative order tokens Tray 2 - condition and activation tokens

- Tray 3 damage and money tokens
- Tray 4 plastic stands
- Tray 5 large monster standees, destruction, trap
- and treasure tiles
- Tray 6 small cards
- Tray 7 large cards
- Tray 8 small & medium monster standees

Note: the small and large card trays have additional space for used cards from the character tuck boxes. As these are used up they can be transferred to the trays. This way all cards can be sleeved. Note also that in some editions of the game the initiative order tokens are much larger. Please check our site for info as to how to arrange these in the trays.