FS-ROOT insert

compatible with Root®,



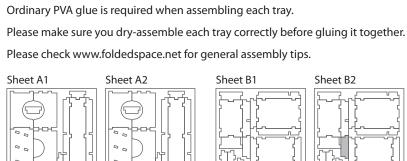
incl. The Riverfolk®, The Underworld®, The Exiles & Partisans Deck®, The Vagabond Pack®, and Resin Clearing Markers® expansions

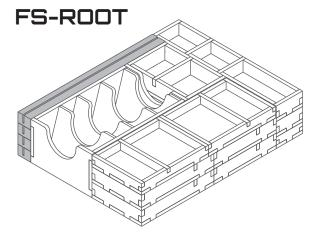
Assembly Instructions

The package contains 4 sheets, two of them are identical to the other two.

The part marked in sheet B2 is to be discarded.

After assembly the trays are placed in three layers in the original game box.



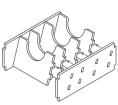


Tray 1 Sheet A1

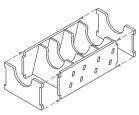
Sheet A2

Step 1

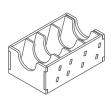
Step 2



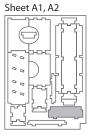
Step 3

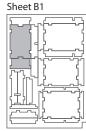


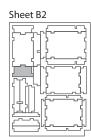
Finished tray



Tray 2

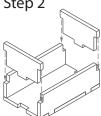




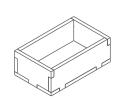




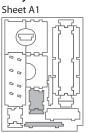
Step 2

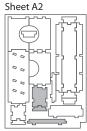




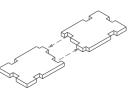


Tray 3

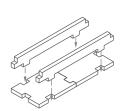




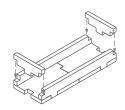




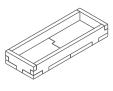
Step 2



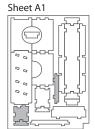
Step 3

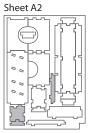


Finished tray



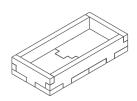
Tray 4





To assemble repeat steps of Tray 3.

Finished tray

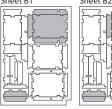


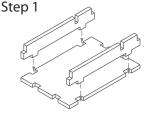
FS-ROOT insert compatible with Root®,

incl. The Riverfolk®, The Underworld®, The Exiles & Partisans Deck®, The Vagabond Pack®, and Resin Clearing Markers® expansions

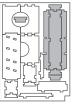


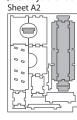
Tray 5a & 5b (the trays are identical) Sheet B2



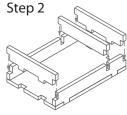


Tray 6a & 6b (the trays are identical)





To assemble repeat steps of Tray 5a-b.



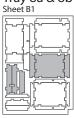
Finished tray

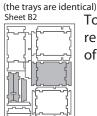
Tray 7
Sheet B1 Sheet B2 To assemble repeat steps of Tray 5a-b.



Finished tray

Tray 8a & 8b

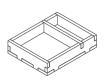




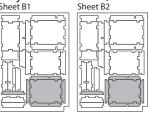
To assemble repeat steps of Tray 5a-b.



Finished tray



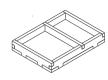




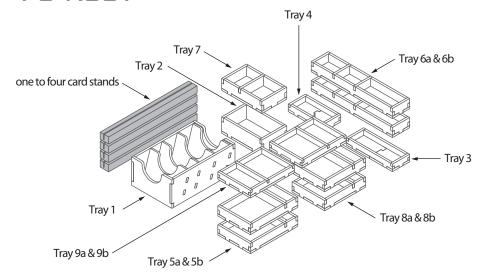
(the trays are identical)

To assemble repeat steps of Tray 5a-b.

Finished tray



FS-ROOT



Please check www.foldedspace.net for photos of this insert in use.

Tray legend:

Tray 1 - cards split by type

Tray 2 - resin clearing markers

Tray 3 - closed path markers

Tray 4 - lettered tiles for scenarios

Tray 5a - marquise de cat

Tray 5b - lizard cult

Tray 6a - riverfolk company, and clearing markers

Tray 6b - corvid conspiracy, and ruin tokens

Tray 7 - dice, ferry & tower pieces

Tray 8a - underground duchy

Tray 8b - eyrie dynasties

Tray 9a - woodland alliance

Tray 9b - vagabond and item tokens

Note: The insert is designed, together with the rule books, to fill the main game box. The game boards and player boards need to be stored in one of the two expansion boxes. Check out our website for pictures showing how this works.