# FS-AEON insert compatible with Aeons End®

Insert has space for numerous expansions, and is also compatible with both the War Eternal® and The New Age® games.

# Assembly Instructions

The package contains 4 sheets, two of them are identical to the other two.

The part marked in sheet A2 is to be discarded.

After assembly the trays are put in four layers in the original game box.

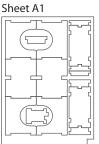
Ordinary PVA glue is required when assembling each tray.

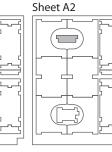
Please make sure you dry-assemble each tray correctly before gluing it together.

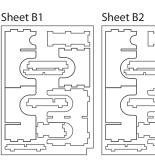
Please check www.foldedspace.net for general assembly tips.

Insert has space for over 840 sleeved and 1,300 unsleeved cards.

For The New Age the tray layout is slightly different as shown on the right.

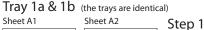


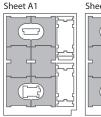


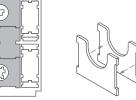


Step 2


Step 2

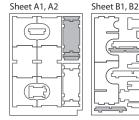




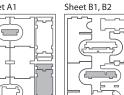


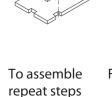
Step 1







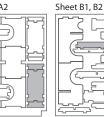




Finished tray of Tray 2a & 2b.







To assemble repeat steps







The New Age

Step 3







Tray 5 on bottom

Tray 3b inverted





**FS-AEON** 

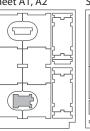
Base Game and War Eternal

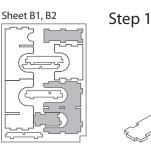
### FS-AEON insert compatible with Aeons End® games

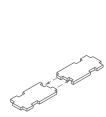
## **Folded Space**

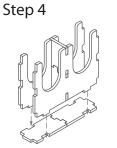
Step 3

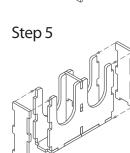






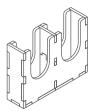






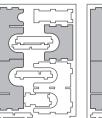
Step 2



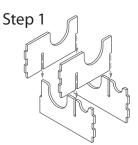


#### Tray 5

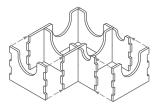




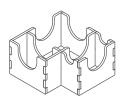




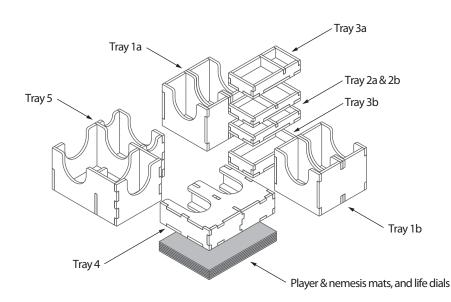




Finished tray



## FS-AEON



Please check www.foldedspace.net for photos of this insert in use.

## Tray legend:

Tray 1a - spell and randomizer cards Tray 1b - nemesis cards Tray 2a - life and other small tokens Tray 2b - pulse and fury/husk tokens Tray 3a - plastic gems and other tokens Tray 3b - dice and large tokens Tray 4 - gem cards Tray 5 - breach tiles and other cards