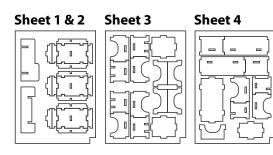
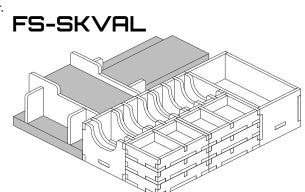
## FS-SKVAL Insert compatible with Shadow Kingdoms of Valeria®, including the Rise of Titans® and Riftlands® expansions

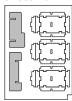


The package contains four sheets: 1 double and 2 single sheets. After assembly the trays are put in up to three layers in the original game box. Ordinary PVA glue is required when assembling each tray. Please make sure you dry-assemble each tray correctly before gluing it together. Please check www.foldedspace.com for general assembly tips.



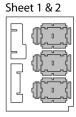


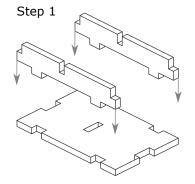
Tray 1 (match the  $\bigstar$  and  $\blacksquare$  marked pieces to the slots with the same marking) Sheet 1 & 2

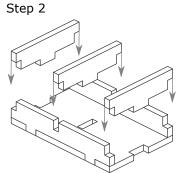


Step 1 Finished tray Finished tray

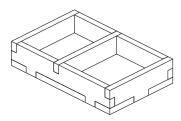
Tray 2a, b, c, d, e, f (the trays are indentical)






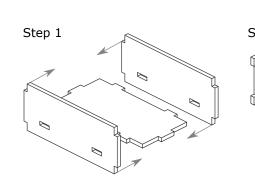


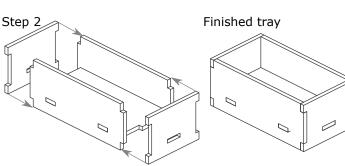
Finished tray









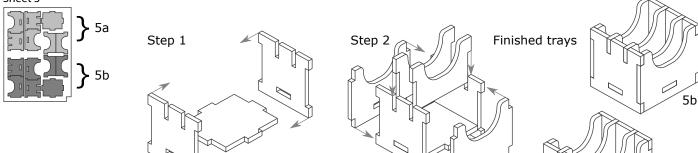




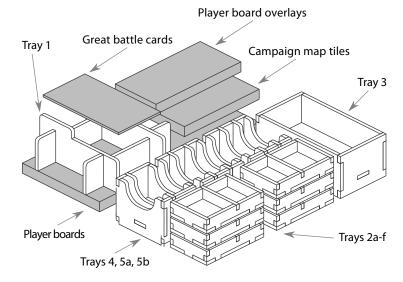


## the Rise of Titans<sup>®</sup> and Riftlands<sup>®</sup> expansions Tray 4 Sheet 4 Step 1 Step 2

Trays 5a, 5b (check the end walls are correctly orientated by ensuring the dividers match the base print) Sheet 3



FS-SKVAL



Please check www.foldedspace.com for photos of this insert in use.

## Tray legend

Tray 1 - great battle cards Tray 2a, b, c, d, e - player pieces Tray 2f - gems & starting player token, and wraith dice Tray 3 - dice

Tray 4 - battle plan cards and victory point resolution tile

Tray 5a - champion cards

Tray 5b - ancient spell, relic and award cards

Note: the bags are folded and placed on top of the player board overlay tiles, together with the five sided shrine of the titans tile.





Finished tray

5a